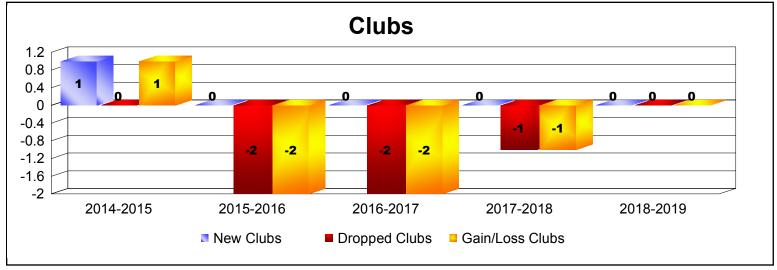
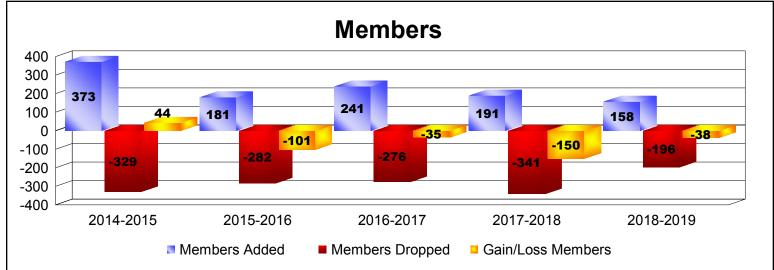
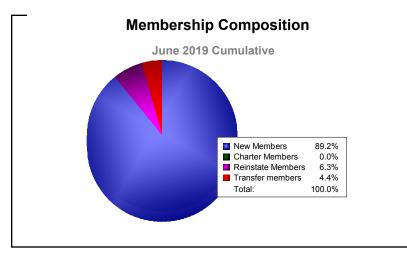
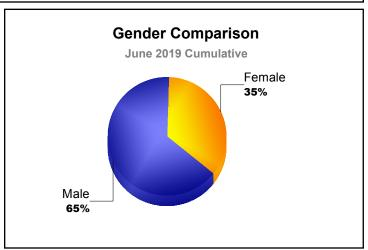
District C 1 ALBERTA As of June 2019 Cumulative

Year	New Clubs	Dropped Clubs	Gain/ Loss Clubs	New Members	Charter Members	Reinstate Members	Transfer Members	Total Member Added	Total Members Dropped	Gain/ Loss Members
2014-2015	1	0	1	315	25	16	17	373	-329	44
2015-2016	0	-2	-2	158	3	6	14	181	-282	-101
2016-2017	0	-2	-2	200	7	21	13	241	-276	-35
2017-2018	0	-1	-1	161	1	6	23	191	-341	-150
2018-2019	0	0	0	141	0	10	7	158	-196	-38
Average	0	-1	-1	195	7	12	15	229	-285	-56



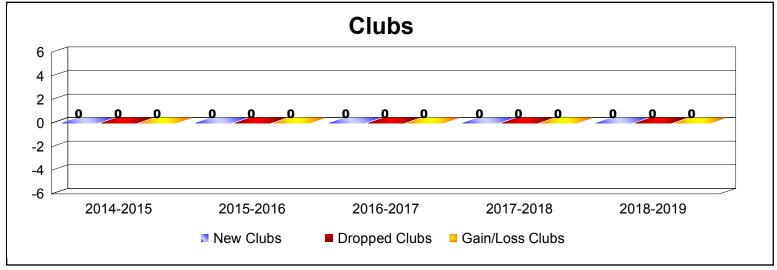


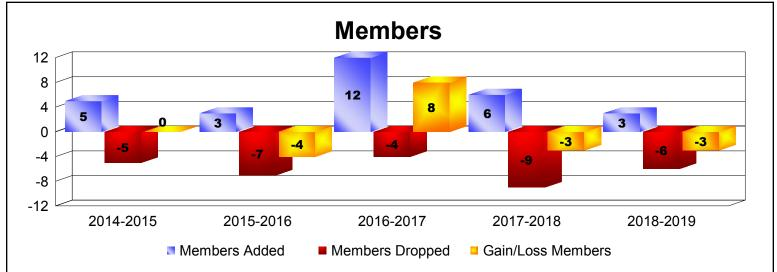


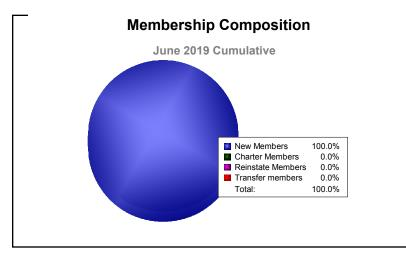


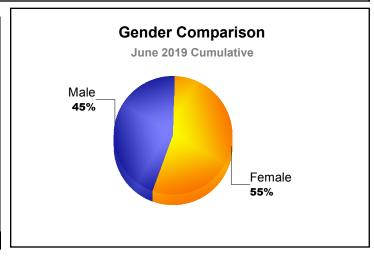
MBR0065 Page 1 of 3 10/3/2019 3:10:13PM

Year	New Clubs	Dropped Clubs	Gain/ Loss Clubs	New Members	Charter Members	Reinstate Members	Transfer Members	Total Member Added	Total Members Dropped	Gain/ Loss Members
2014-2015	0	0	0	5	0	0	0	5	-5	0
2015-2016	0	0	0	2	1	0	0	3	-7	-4
2016-2017	0	0	0	12	0	0	0	12	-4	8
2017-2018	0	0	0	6	0	0	0	6	-9	-3
2018-2019	0	0	0	3	0	0	0	3	-6	-3
Average	0	0	0	6	0	0	0	6	-6	0



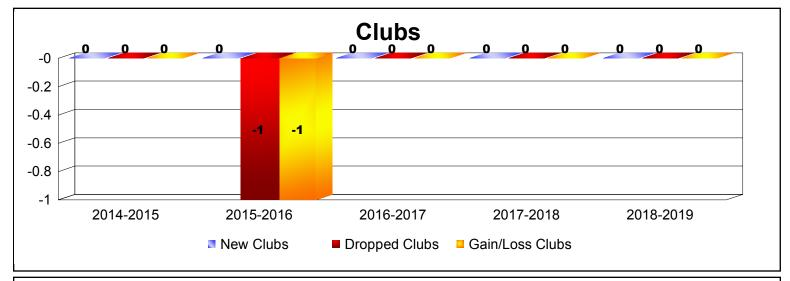


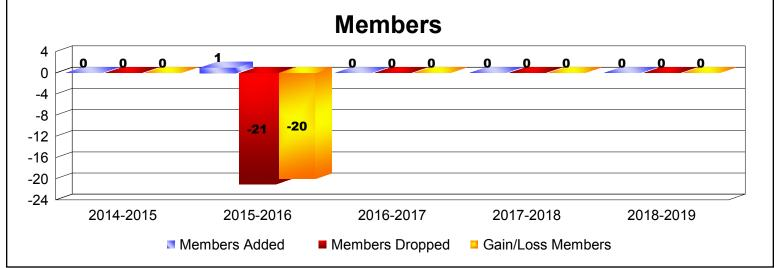


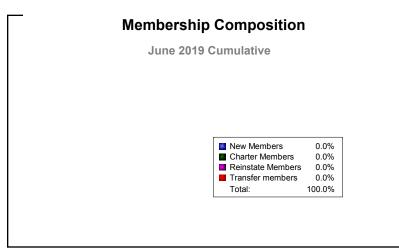


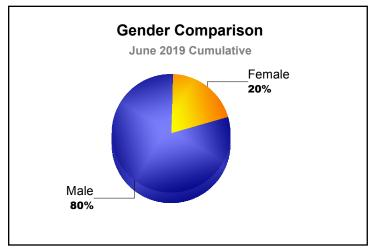
MBR0065 Page 2 of 3 10/3/2019 3:10:13PM

Year	New Clubs	Dropped Clubs	Gain/ Loss Clubs	New Members	Charter Members	Reinstate Members	Transfer Members	Total Member Added	Total Members Dropped	Gain/ Loss Members
2014-2015	0	0	0	0	0	0	0	0	0	0
2015-2016	0	-1	-1	1	0	0	0	1	-21	-20
2016-2017	0	0	0	0	0	0	0	0	0	0
2017-2018	0	0	0	0	0	0	0	0	0	0
2018-2019	0	0	0	0	0	0	0	0	0	0
Average	0	0	0	0	0	0	0	0	-4	-4









MBR0065 Page 3 of 3 10/3/2019 3:10:13PM